FENG-JUI TECHNOLOGY CO., LTD

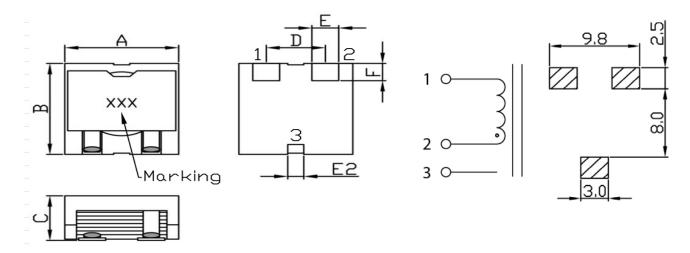
Flat wire Inductor-RoHS

BW1360 TYPE

• FEATURE

- 1. Shielded construction
- 2. High current and low DCR for flat wire type
- 3. Cross out as Coilcraft SER1360 series
- Applications
- 1. Notebook, server application, High current power supplier
- Shape and Dimension

•<u>Schematics and Land Patterns(mm)</u>



A=13.00m/m Max ; B=13.50m/m Max ; C=5.80m/m MAX; D=6.90±0.50m/m; E=2.50±0.50m/m F=2.00±0.50m/m ; E2=2.50±0.50m/m

• Specification

P/N	L	RDC	RDC	Isat	Irms
	(µH)	(mΩ) Typical	(mΩ) Max	(A)	(A)
BW1360-R33M	0.33±20%	0.77	0.85	43.0	16.9
BW1360-R65M	0.65±20%	0.77	0.85	28.0	16.9
BW1360-1R0M	1.00±20%	2.36	2.60	33.5	13.0
BW1360-1R8M	1.80±20%	2.36	2.60	20.0	13.0
BW1360-2R7M	2.70±20%	2.36	2.60	14.0	13.0
BW1360-4R0M	4.00±20%	5.50	6.05	13.0	9.4
BW1360-4R7M	4.70±20%	5.50	6.05	12.0	9.4
BW1360-6R0M	6.00±20%	5.50	6.05	9.5	9.4
BW1360-8R0M	8.00±20%	9.83	10.81	9.0	7.6
BW1360-100M	10.0±20%	9.83	10.81	7.5	7.2

Note1. Measurement frequency of Inductance value : at 100KHz

Note2. Measurement ambient temperature of L, DCR and IDC : at $25^\circ\!\mathbb{C}$

Note3. Isat: DC current at which the inductance drops 30%(typ) from its value without current

Your Perfect Inductor

www.fengjui.com.tw

FENG-JUI TECHNOLOGY CO., LTD

Note4. Irms: Average current for 40 $^\circ\!{\rm C}$ temperature rise from 25 $^\circ\!{\rm C}$ ambient(typical)

Note5. Inductance tolerance: M: ±20%

Note6. Packaging: Taping ; Quantity: 500 pieces/reel

GENERAL CHARACTERISTICS

1. Operating temperature range: -40 TO + 125°C (Includes temperature when the coil is heated)

Your Perfect Inductor

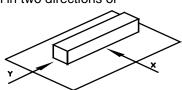
www.fengjui.com.tw

FENG-JUI TECHNOLOGY CO., LTD

Flat wire Inductor-RoHS

- 2. External appearance: On visual inspection, the coil has no external defects.
- Terminal strength: After soldering. Between copper plate and terminals of coil. Push in two directions of X.Ywithstanding at below conditions.

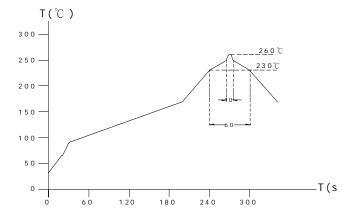
Terminal should not peel off. (refer to figure at right) 5. 0N 60 sec.

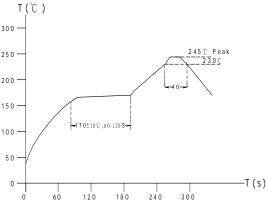


- 4. Insulating resistance: Over $100M\Omega$ at 100V D.C. between coil and core.
- 5. Dielectric strength: No dielectric breakdown at 100V D.C. for 1 minute between coil and core.
- 6. Temperature characteristics: Inductance coefficient (0~2,000)x10-6/°C (-25~+80°C).
- 7. Humidity characteristics(Moisture Resistance): Inductance deviation within $\pm 5\%$, after 96 hours in 90~95% relative humidity at 40 $\pm 2^{\circ}$ C and 1 hour drying under normal condition.
- Vibration resistance: Inductance deviation within ±5%, after vibration for 1 hour. In each of three orientations at sweep vibration (10~55~10 Hz) with 1.5mm P-P amplitudes.
- 9. Shock resistance: Inductance deviation within ±5%, after being dropped once with 981m/s2 (100G) shock attitude upon a rubber block method shock testing machine, in three different orientations.
- 10. Resistance to Soldering Heat: 260°C, 10 seconds(See attached recommend reflow)
- 11. Storage environment: Storage condition: Temperature Range: 10°C ~ 35°C (Generally: 21°C ~ 31°C) , Humidity Range: 50% ~ 80% RH (Generally: 65% ~ 75%); Transportation condition: Temperature Range: -35°C ~ 85°C , Humidity Range: 50% ~ 95% RH
- 12. Use components within 6 months. If 6 months or more have elapsed, check solderability before use.
- 13. Reflow profile recommend:

Lead-free heat endurance test

Lead-free the recommended reflow condition





Your Perfect Inductor